# ACL Laboratories Respiratory Virus Activity Report

Updated: March 27, 2024

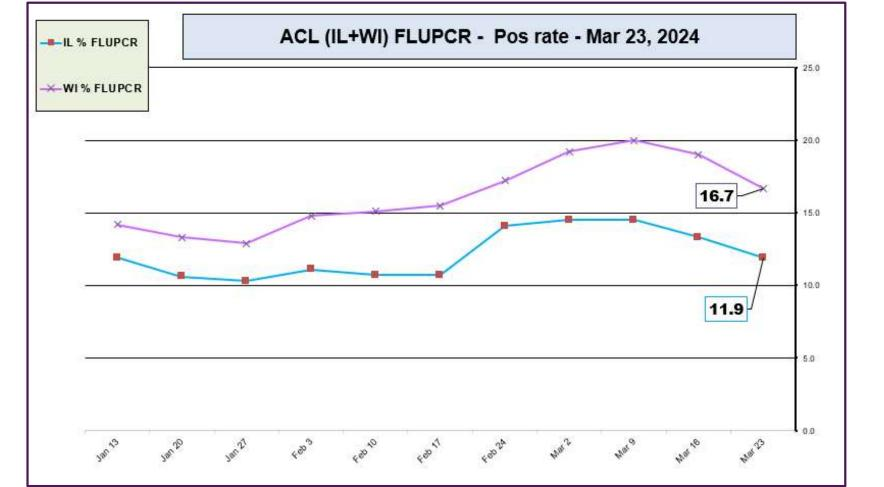


🕂 🖘 Advocate Aurora Health<sup>.</sup>

| RESPIRATORY PATHOGEN POSITIVITY RATE - APRIL 2023 - MARCH 23, 2024 |                |                  |                   |                   |                  |                  |                  |        |                   |                  |          |          |                  |                  |                |                  |      |                  |      |                   |                  |                 |     |                     |
|--|----------------|------------------|-------------------|-------------------|------------------|------------------|------------------|--------|-------------------|------------------|----------|----------|------------------|------------------|----------------|------------------|------|------------------|------|-------------------|------------------|-----------------|-----|---------------------|
| MONTH  | FLU A<br>UnSub | FLU A<br>(H1N1)  | 2009<br>H1N1      | FLU A<br>H3N2     | FLU B            | RSV<br>A/B       | PARA 1           | PARA 2 | PARA 3            | Para 4           | COR 229E | COR NL63 | COR OC43         | COR HKU1         | SARS-<br>CoV-2 | Human<br>META    | E/R  | Adeno            | BOCA | Chlamydo<br>phila | Myco<br>plasma   | B.<br>pertussis |     | Legionella<br># Pos |
| MAR 2024   | 6.1            | 0.0              | 1.9               | <mark>0.9</mark>  | 9.8              | 1.9              | 0.1              | 0.0    | 1.7               | 0.1              | 1.3      | 0.7      | 2.3              | 1.7              | 3.5            | <mark>6.3</mark> | 12.3 | 3.1              | N/A  | 0.0               | <mark>0.1</mark> | 0.1             | 0.0 | 0                   |
| FEB 2024   | 8.4            | 0.0              | <mark>3.</mark> 0 | <mark>1.1</mark>  | 6.0              | 3.3              | 0.0              | 0.0    | 0.5               | <mark>0.1</mark> | 1.3      | 0.2      | 4.8              | <mark>1.5</mark> | 8.7            | <mark>3.0</mark> | 12.7 | <mark>4.1</mark> | N/A  | 0.0               | 0.2              | 0.1             | 0.0 | 0                   |
| JAN 2024   | 11.0           | 0.0              | 4.3               | 1.2               | <mark>1.6</mark> | <mark>7.1</mark> | 0.2              | 0.1    | 0.4               | 0.2              | 0.4      | 0.0      | 3.4              | 0.4              | 10.5           | 1.2              | 7.1  | 5.2              | N/A  | 0.0               | 0.4              | 0.2             | 0.1 | 0                   |
| DEC 2023   | 11.2           | 0.0              | <mark>2.8</mark>  | <mark>1.</mark> 2 | 0.8              | 10.3             | 0.9              | 0.3    | 0.0               | 0.5              | 0.2      | 0.1      | 2.7              | <mark>0.4</mark> | 14.4           | 0.8              | 12.7 | 5.6              | N/A  | 0.0               | <mark>0.6</mark> | 0.0             | 0.0 | 0                   |
| NOV 2023   | 2.6            | 0.0              | 0.5               | <mark>0.5</mark>  | 0.3              | 10.2             | 1.6              | 0.6    | 0.4               | 0.9              | 0.0      | 0.0      | <mark>0.4</mark> | <mark>0.1</mark> | 12.5           | 0.4              | 16.8 | <mark>5.7</mark> | N/A  | 0.0               | <mark>0.5</mark> | 0.0             | 0.3 | 0                   |
| OCT 2023   | 0.6            | 0.0              | 0.2               | 0.0               | 0.1              | 4.0              | 2.4              | 0.8    | 0.3               | 1.0              | 0.1      | 0.1      | 0.2              | 0.0              | 8.9            | 0.5              | 19.1 | 2.6              | 0.3  | 0.0               | 0.4              | N/A             | N/A | 2                   |
| SEP 2023   | 0.4            | 0.0              | 0.1               | 0.0               | 0.2              | <mark>0.9</mark> | 1.2              | 1.0    | 0.4               | 0.4              | 0.0      | 0.0      | 0.1              | 0.0              | 11.7           | 0.7              | 24.0 | 1.8              | 0.5  | 0.0               | 0.1              | N/A             | N/A | 1                   |
| AUG 2023   | 0.5            | 0.0              | 0.4               | 0.0               | 0.2              | 0.5              | 0.4              | 1.4    | <mark>1.</mark> 6 | 0.5              | 0.0      | 0.0      | 0.7              | 0.0              | 12.4           | 2.9              | 13.3 | 2.3              | 0.4  | 0.0               | 0.0              | N/A             | N/A | 0                   |
| JUL 2023   | 0.6            | <mark>0.0</mark> | 0.0               | <mark>0.1</mark>  | 0.2              | 0.4              | 1.2              | 1.7    | 1.5               | 0.9              | 0.0      | 0.3      | 0.0              | 0.0              | 6.5            | 3.1              | 11.1 | 2.4              | 0.2  | 0.0               | 0.0              | N/A             | N/A | 4                   |
| JUN 2023   | 0.5            | 0.0              | 0.1               | 0.0               | 0.5              | 0.3              | 0.8              | 1.6    | 5.2               | 0.0              | 0.1      | 0.1      | 0.1              | 0.0              | 4.6            | 0.5              | 11.3 | 3.5              | 0.3  | 0.0               | 0.0              | N/A             | N/A | 3                   |
| MAY 2023   | 0.6            | 0.1              | 0.2               | 0.0               | 0.6              | 0.3              | 0.5              | 1.1    | 6.8               | 0.1              | 0.1      | 0.9      | 0.1              | 0.1              | 5.8            | 3.2              | 17.1 | 3.2              | 0.5  | 0.0               | 0.0              | N/A             | N/A | 0                   |
| APR 2023   | 0.6            | 0.0              | 0.2               | <mark>0.</mark> 1 | 0.5              | <mark>0.4</mark> | <mark>0.4</mark> | 0.5    | 5.4               | <mark>0.1</mark> | 0.3      | 0.9      | <mark>0.2</mark> | 0.5              | 7.1            | 11.1             | 12.1 | 3.1              | 1.0  | 0.0               | 0.0              | N/A             | N/A | 1                   |

Data generated using: Respiratory Pathogen Panel (prior to 10/16/23), Rapid Respiratory Pathogen Panel (beginning 10/16/23), RAPID SARS-COV-2 BY PCR (LAB10644), COVID/FLU/RSV Panel (LAB10789), Rapid COVID/FLU PCR Panel (LAB10889),

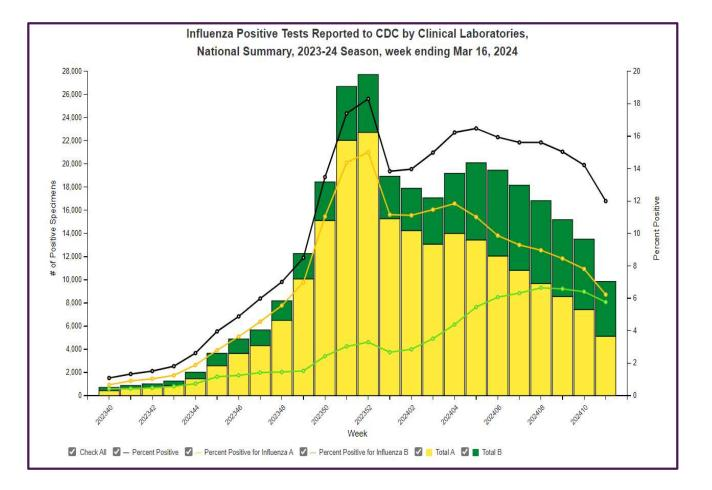
ACL INFLUENZA positivity rate (Jan 13, 2024 – Mar 23, 2024)



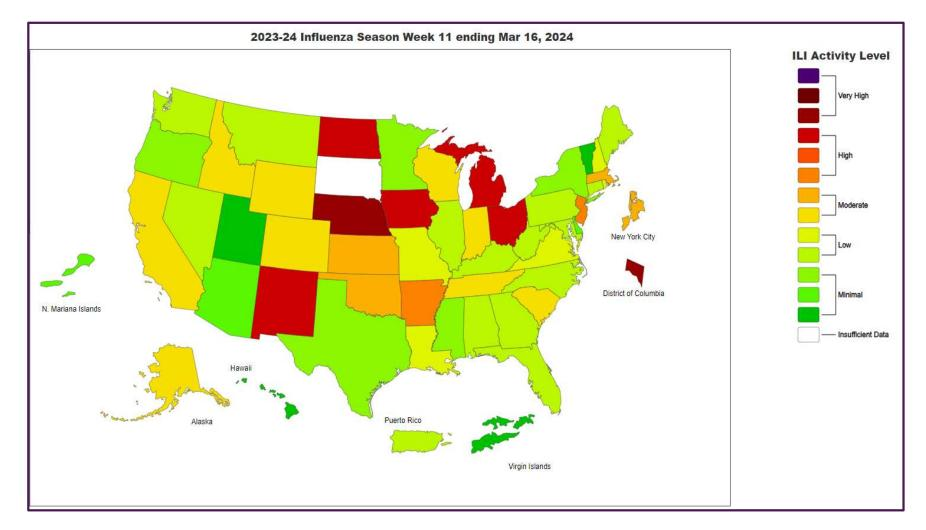
Data generated using: Rapid Respiratory Pathogen Panel (LAB9039), Influenza PCR, COVID/FLU/RSV Panel (LAB10789), COVID/Flu by PCR (LAB10889), and SARS-CoV-2/Influenza by PCR (LAB11071)

## + C AdvocateAuroraHealth

#### US National Influenza Positivity Rates – Week 11 ending Mar 16, 2024

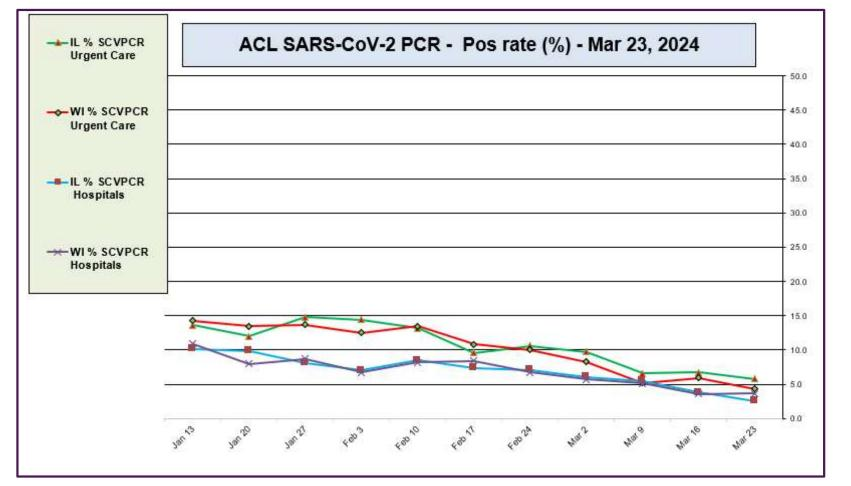


https://www.cdc.gov/



https://www.cdc.gov/

**ACL SARS-CoV-2** positivity rate (Jan 13, 2024 – Mar 23, 2024)

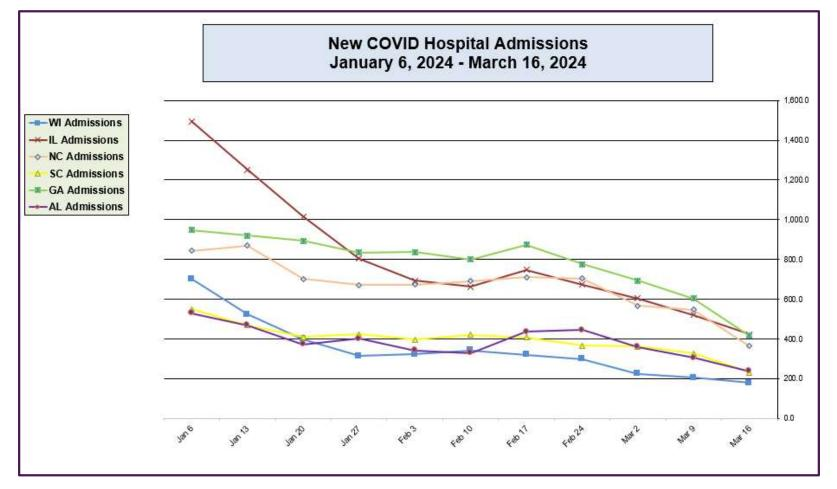


Data generated using: RAPID SARS-COV-2 BY PCR (LAB10644), COVID/FLU/RSV Panel (LAB10789), prior to 9/17 COVID-19 ANTIGEN TEST (SOFIA) (LAB10715),

post 9/17 LAB10644 performed at WI and IL urgent cares sites, and Rapid Respiratory Pathogen Panel (LAB9039)

AdvocateAuroraHealth<sup>•</sup>

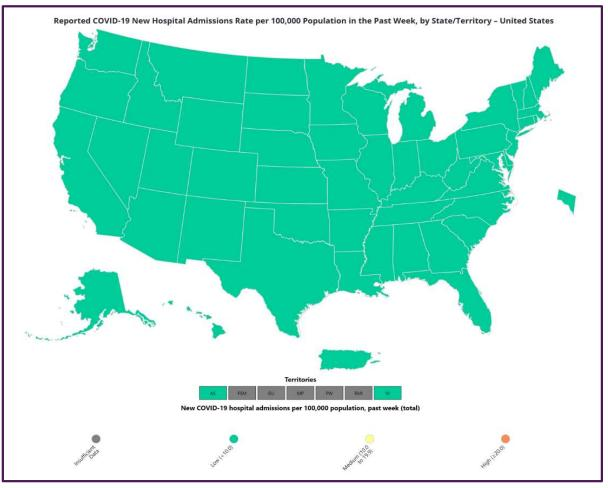
#### New COVID Hospital Admissions from CDC Data (Jan 6, 2024 – March 16, 2024)



Data generated from: <u>https://covid.cdc.gov/covid-data-tracker/#maps\_new-admissions-rate-state</u>

### 🕂 🖘 Advocate Aurora Health

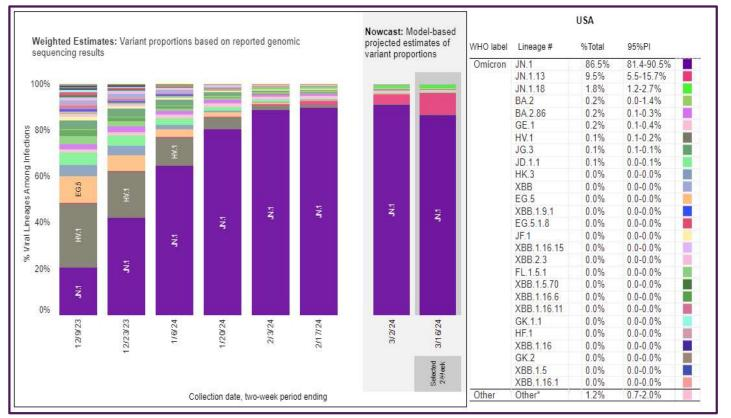
### COVID Hospital Admission Rates Per 100,000 from CDC Data (Week Ending Mar 16, 2024)



Data generated from: https://covid.cdc.gov/covid-data-tracker/#maps\_new-admissions-rate-state

#### March 16, 2024 – TOP 5 SARS-CoV-2 Strains circulating in the Midwest by Nowcast modeling

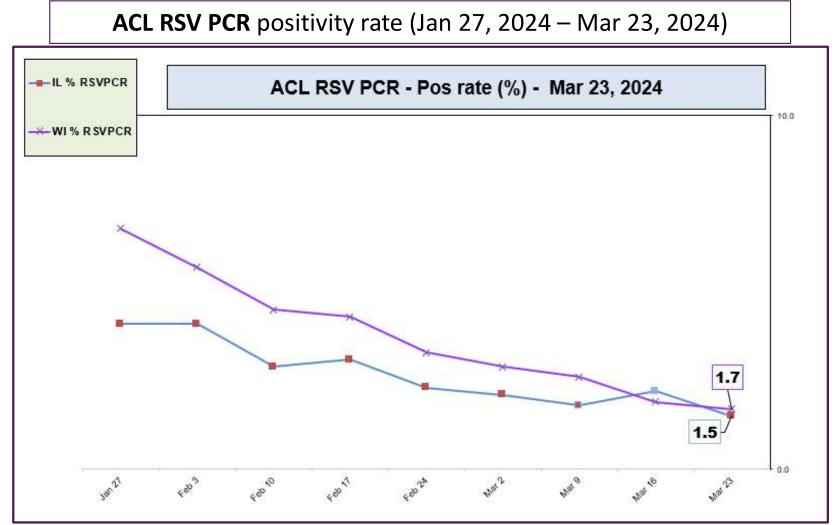
(Omicron JN.1 86.5% ↓, JN.1.13 9.5% ↑, JN.1.18 1.8% ↑, BA.2 – 0.2% ↑, BA.2.86 0.2% ↓)



\*\* CDC uses Nowcast model that estimates more recent proportions of circulating variants (actual sequencing data is typically delayed for 2 weeks).

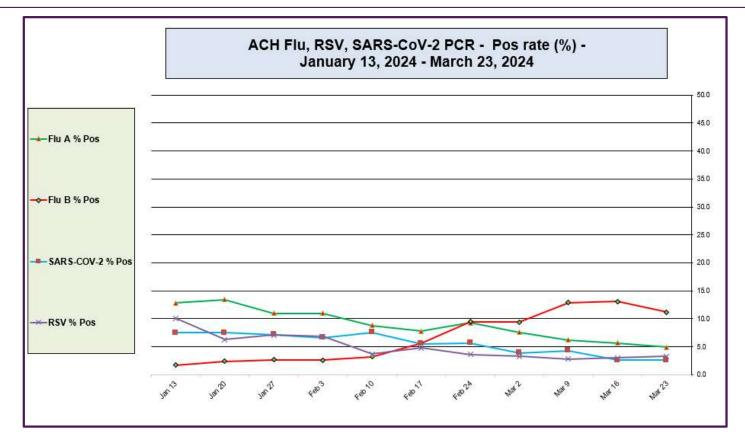
https://www.cdc.gov/

## 🕂 🖘 Advocate Aurora Health<sup>.</sup>



Data generated using: Rapid Respiratory Pathogen Panel (LAB9039) and COVID/FLU/RSV Panel (LAB10789)

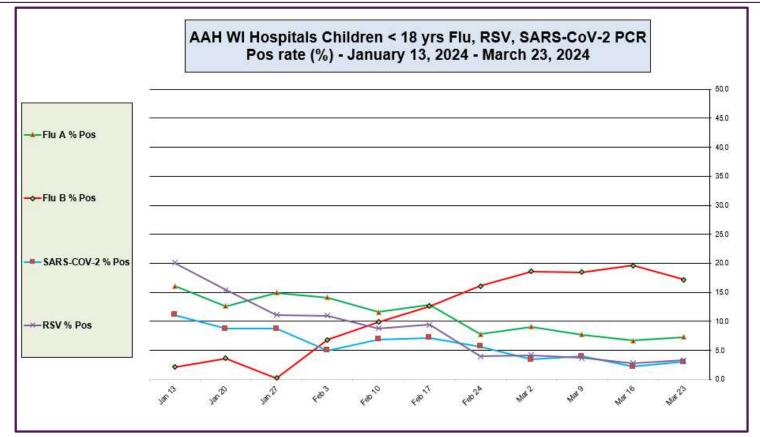
## Advocate Children's Hospital Influenza A, Influenza B, RSV, and SARS-CoV-2 PCR Positivity rates (Jan 13, 2024 – Mar 23, 2024)



Data generated using: Respiratory Pathogen Panel (LAB9955), Rapid Respiratory Pathogen Panel (LAB9039), Rapid SARS-CoV-2 by PCR (LAB10644), COVID/FLU by PCR (LAB10889), COVID/FLU/RSV Panel (LAB10789), 2019 Novel Coronavirus (SARS-CoV-2) LAB10635

+ AdvocateAuroraHealth

## AAH WI Hospitals (patients < 18 yrs old) Influenza A, Influenza B, RSV, and SARS-CoV-2 PCR Positivity rates (Jan 13, 2024 – Mar 23, 2024)



Data generated using: Respiratory Pathogen Panel (LAB9955), Rapid Respiratory Pathogen Panel (LAB9039), Rapid SARS-CoV-2 by PCR (LAB10644), COVID/FLU by PCR (LAB10889), COVID/FLU/RSV Panel (LAB10789), 2019 Novel Coronavirus (SARS-CoV-2) LAB10635

#### + AdvocateAuroraHealth